Adult Safeguarding Performance Data

Improving Lives Select Commission

July 2022

Lauren Rochat



6 Principles of Safeguarding

Safeguarding Performance Data for Rotherham is designed to reflect the 6 principles of safeguarding

Data within the accompanying report has been grouped under the six principles of adult safeguarding as set out in The Care Act 2014.

Section	Principle	Data items	Page
		Number of new concerns	3
		Progression rate of concern to enquiry	3
		Theme of concerns	3
2	2 Proportionality	Outcome of concern	3
		Number of concluded enquiry	4
		Enquiry by abuse type	4
		Enquiry outcomes	4
3	Prevention	Repeat Concerns	5
•	Prevention	Covid Response	5
	Partnership	New concerns by source	6
_		Progression rate of concerns by source	6
4		Training courses delivered	7
		South Yorkshire Police - Vulnerable adult referrals and crime	7
5	Accountability	Quality of Health and Care provision	8
	Protection	Timeliness of completed enquiries	9
6		Volume and Timeliness of open enquiries	9
		Safeguarding Adults Reviews (SAR)	10
		Collection of views and wishes within enquiries	11
7	Empowerment	Meeting of personal outcomes	11
		Mental Capacity and Advocacy	12

Proportionality

% of enquiries by abuse type*	2019/20	2020/21 (YTD)	2021/22 (YTD)	
Physical Abuse	28%	28%	23%	
Sexual Abuse	4%	6%	5%	
Psychological Abuse	16%	17%	14%	
Financial Abuse	22%	25%	25%	
Neglect	42%	40%	41%	
Discriminatory Abuse	0%	1%	1%	
Organisational Abuse	8%	10%	9%	
Domestic Abuse	5%	7%	4%	
Sexual Exploitation	1%	1%	1%	
Modern Slavery	0%	1%	0%	
Self Neglect	5%	6%	11%	
No abuse type recorded	3%	2%	3%	

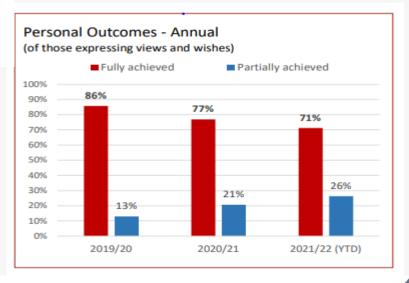
^{*}Please note one enquiry may be linked to multiple abuse types

We have a high % of people who were asked and expressed their views and wishes (71%) and people asked but didn't express their wishes and views (26%)

* We are above national and regional baseline

Themes top 3 highlighted

- Neglect 41%
- Financial 25%
- Physical 23%
 - To note we have seen an increase in self-neglect from 6% last year and it is already at 11% this year





Prevention

	2121/22	2020/21	2019/20
Number of new safeguarding concerns	3640	2763	1601
Number of individuals subject to safeguarding concerns	2408	1980	1232
Number of individuals subject to more than one concern	702	484	273
% of individuals subject to repeat concerns	29%	24%	22%

At the end of Qtr 4 there have been 3,640 concerns, which equates to 2,408 adults, 702 (29%) being subject to 2 or more concerns, increased from previous 2 years 24% and 22%. This is reviewed regularly, evidence from these reviews suggests that the concerns are more about managing behaviours that challenge rather than safeguarding.

Work has now commenced looking at the repeat concerns, the PBI team have identified who the repeat concerns involve, and the Safeguarding Quality Assurance team will auditing the data.



Partnership

	Number Of Concerns		% Of Total Concerns			Progress to Enquiry Rate			
Source of Concern	2019/20	2020/21	2021/22	2019/20	2020/21	2021/22	2019/20	2020/21	2021/22
Resi/Supp. Living Provider	396	536	1018	25%	19%	28%	23%	17%	9%
Police	82	465	722	5%	17%	20%	23%	9%	3%
Hospital - Rotherham	254	351	195	16%	13%	5%	26%	23%	16%
Other	171	307	399	11%	11%	11%	26%	26%	18%
Comm. Services Provider	109	191	233	7%	7%	6%	30%	31%	22%
Family/Friend /Neighbour	103	190	198	6%	7%	5%	39%	31%	31%
RMBC Department	109	162	165	7%	6%	5%	28%	45%	31%
Health - Other	131	111	148	8%	4%	4%	22%	38%	17%
YAS	36	113	195	2%	4%	5%	42%	26%	10%
RDASH	32	59	53	2%	2%	1%	53%	42%	49%
Carer	37	40	29	2%	1%	1%	30%	30%	31%
Self	31	36	47	2%	1%	1%	29%	31%	21%
cqc	15	45	46	1%	2%	1%	33%	51%	33%
Housing	17	39	50	1%	1%	1%	53%	23%	14%
Voluntary Org.	16	31	35	1%	1%	1%	25%	26%	23%
GP	16	24	36	1%	1%	1%	25%	17%	14%
Anonymous	12	26	25	1%	1%	1%	17%	38%	36%
Hospital - Other	15	17	20	1%	1%	1%	13%	41%	25%
Other LA	11	10	12	1%	0%	0%	45%	30%	17%
School /Educ.	5	5	5	0.31%	0.18%	0.14%	0%	0%	0%
Govt Dept.	2	3	1	0.12%	0.11%	0.03%	0%	0%	0%
SY Fire & Rescue	1	1	8	0.06%	0.04%	0.22%	0%	100%	13%
Total	1601	2762	3640				27%	24%	14%

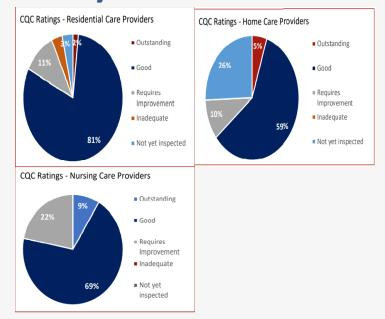
At 28% of all concerns reported this year Residential/Supported Living Providers remain the highest source agency. The Police are the second highest at 20%. Progression rates for these two highest referrers remain comparatively low at 9% and 3% respectively and, due to the high volume, are significantly impacting on the overall progression rate.

There has been an approximate 45% reduction in the numbers received from Rotherham Hospital (351 in 20/21 to 195 in 21/22) and they are no longer the third highest referrer by volume. They now only represent 5% of the concerns compared to 13% and 16% in the previous two years. The progression rate has also declined from 23% last year to 16% for the current year to date.



Accountability

CQC Ratings (as at 1 Apr 2022)	Residential Care Providers	Nursing Care Providers	Home Care Providers
Outstanding	1	2	2
Good	46	16	23
Requires Improvement	6	5	4
Inadequate	2	0	0
Not yet inspected	2	0	10



The overall quality of provision across the care market in Rotherham remains high with 81.3% of all registered care homes inspected by CQC being rated as Good or Outstanding (2 care home yet to be inspected). This compares well against neighbouring authorities.

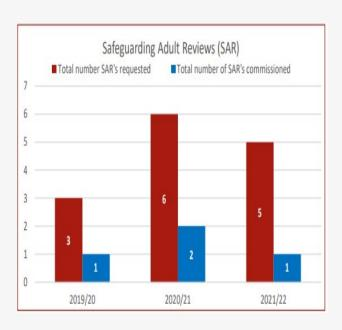
86.2% of all registered commissioned community-based care (with a location in Rotherham) inspected by CQC have been rated as Good or Outstanding (10 services yet to be inspected).

There are 0 care homes that have been placed in contract default during this quarter, although one contract default remains in place in response to CQC issuing a warning notice for breach of Reg. 17 of the Health and Social Care Act 2008 (Regulated Activities) Regulations 2014.



Protection

During 2021/22 the SAR subgroup has considered 5 Safeguarding Adult Reviews (SAR). 1 SAR was published during quarter 3, The Painter and His Son had been commissioned during 2020/21 and was complete and signed off by the RSAB during August 2021. In quarter 3 of 2021/22 the SAR subgroup commissioned Karen Rees to complete a SAR following the death of a young woman, the final report is due to the RSAB in July 2022. The SAR subgroup continue to meet monthly.



3 1	6 2	5
1	2	1
		1
1	1	
		1*
	1*	
	1	1 1

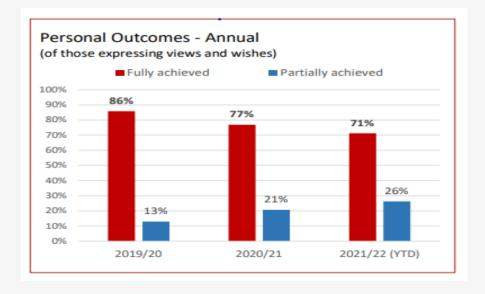
^{*} SAR carried over into 2021/22

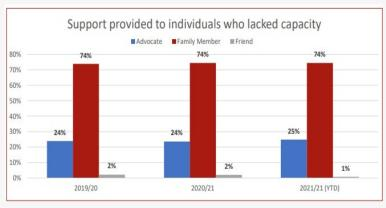
^{*} SAR completed in 21/22

Empowerment

We have a high % of people who were asked and expressed their views and wishes (71%) and people asked but didn't express their wishes and views (26%)

* We are above national and regional baseline





People lacking capacity being subject to a safeguarding concern has seen a downward trend 30% compared to 34% in 20/21

